ACPL DIGEST (Nov-23)


Abbasi and Company (Pvt.) Limited (ACPL) is amongst the notable financial brokerage firms in Pakistan. The company is a TREC holder of Pakistan Stock Exchange Limited (PSX) and is a universal member of Pakistan Mercantile Exchange Limited (PMEX). Pakistan Credit Rating Agency (PACRA) has assigned the initial broker rating of "BMR 2" and "BFR 2" with "Stable" outlook to Abbasi and Company (Pvt.) Limited.

ACPL Research covers 46 scrips from 14 sectors which constitute around 60% of the market capitalization of the KSE 100 index

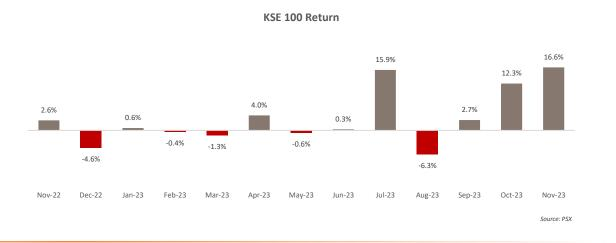
ACPL DIGEST (Nov-23)


After achieving a remarkable 12.3% return in Oct-23, the KSE100 index surpassed the psychological threshold of 60,000, marking its all-time high
in six years with an impressive 16.6% return in Nov-23. Several positive
catalysts fueled this surge. Firstly, a staff-level agreement with the IMF on
a \$3 billion bailout's first review paved the way for a \$700 million
disbursement pending approval. Additionally, Pakistan's Q1 FY 2023-24
GDP growth of 2.13%, compared to 0.96% last year, significantly improved
market sentiment. Furthermore, Pakistan and the UAE signed multi-
billion-dollar MoUs during Prime Minister Anwaar-ul-Haq Kakar's visit,
with an expected investment of up to \$25 billion in diverse sectors. In the
midst of this, substantial selling of around \$45 million was observed from
commercial banks aiming to book gains before the year-end. However,
the majority of this selling was absorbed by foreign corporates with a
foreign portfolio investment of \$35 million. Once the selling from

 NCPI Inflation
Discount Rate 40% 35% 30% 25% 20% 15% 10% 5% Nov-22 Jan-23 Mar-23 May-23 Jul-23 Sep-23 Nov-23 Source: PBS, SBP



Remittances				Exports			Imports		Current	Account
4MFY24	4MFY23	Change	5MFY24	5MFY23	Change	5MFY24	5MFY23	Change	4MFY24	4MFY23
\$8.8 bn	\$10.2 bn	▼ -13.4%	\$12.2 bn	\$11.9 bn	▲ 2.3%	\$21.5 bn	\$26.0 bn	▼ -17.3%	-\$1.1 bn	-\$3.1 bn







35

ACPL DIGEST (Nov-23)



commercial banks concludes, a further surge in the index is anticipated. Looking ahead, the materialization of these MoUs will be a focal point influencing the market. The extension of the term for a \$3 billion deposit from the Kingdom of Saudi Arabia (KSA) will bolster Pakistan's economy. As far as the interest rate is concerned, we are adjusting our projections for a potential rate cut in December 2023. This revision is influenced by the prevailing elevated inflation in November, primarily due to a massive hike in gas prices. However, a mitigating factor could be the decreasing international crude oil prices, which may contribute to a reduction in inflationary pressures. This, in turn, could provide the central bank with the opportunity to consider lowering interest rates in the subsequent year, especially after the conclusion of the IMF program in March 2024. **Going forward, caution is advised as the index is in an overbought zone, with the RSI at around 93. Investors are recommended to book profits and strategically accumulate recommended stocks during market corrections. Our recommended stock picks include MUGHAL, CHCC, SEARL, MTL, and PABC.**

) (Nov-23)	(USD' mi											
Gross	Others	Textile	Tech	Power	ОМС	E&P	Food	Fertilizer	Banks	Cement		
-44.62	-7.64	-1.73	3.61	-4.05	-1.48	0.78	0.89	-6.74	-17.56	-10.68	Banks / DFI	LIPI Portfolio
-7.34	-1.78	0.43	-0.36	-0.02	-2.12	-0.87	-0.41	-0.62	-0.81	-0.78	Broker Proprietary Trading	
14.96	0.39	0.27	-3.09	-0.44	0.74	-0.09	0.50	3.23	2.12	11.33	Companies	
1.04	6.15	-0.55	0.31	-3.47	-2.77	1.39	2.13	3.66	-0.95	-4.85	Individuals	
12.29	0.27	-0.37	-0.35	1.01	0.62	1.61	-0.68	1.21	9.81	-0.84	Insurance Companies	
-1.53	4.46	2.21	0.46	-2.46	-1.52	1.24	-0.67	-1.57	-2.13	-1.55	Mutual Funds	
-0.11	-0.13	-0.01	-0.01	0.00	-0.00	0.04	-0.01	0.01	0.02	-0.04	NBFC	
-9.18	-4.13	-0.05	-0.33	1.06	0.42	1.69	-0.16	-5.39	-0.50	-1.79	Other Organization	
-34.50	-2.42	0.19	0.23	-8.37	-6.11	5.79	1.58	-6.21	-10.00	-9.19	LIPI Total	

		Cement	Banks	Fertilizer	Food	E&P	ОМС	Power	Tech	Textile	Others	Gross
FIPI Portfolio	Foreign Corporates	9.93	11.22	5.39	-0.69	-7.00	6.76	7.99	-0.76	0.17	1.99	35.01
	Foreign Individual	-0.10	-0.03	0.00	-0.05	-0.07	-0.01	-0.05	0.02	0.00	-0.08	-0.37
	Overseas Pakistani	-0.65	-1.19	0.82	-0.84	1.27	-0.65	0.43	0.51	-0.35	0.51	-0.14
	Total	9.19	10.00	6.21	-1.58	-5.79	6.11	4.51	-0.23	-0.19	2.42	34.50

Source: NCCPL

COMMODITIES OVERVIEW

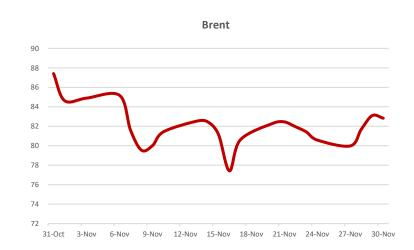


Crude Oil

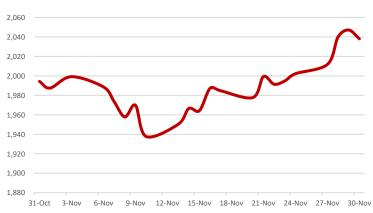
In November 2023, Brent oil declined by 5.2% and closed at \$82.83. OPEC recently announced an additional million barrels per day (bpd) reduction in Crude Oil pumping quotas, but markets remain skeptical about the oil cartel's ability to execute a production cap that is increasingly unpopular with many of its smaller constituent member states. Lack of agreement over amounts, length of time, and general terms sees fossil fuel investors raising eyebrows as OPEC leaves itself no real method of enforcing compliance with the opt-in cuts, which are expected to run through the first quarter of 2024. With OPEC's meager million bpd production cut unlikely to chew through slumping global Crude Oil demand, oil barrel supply overhangs are expected to exacerbate in the coming months.

Gold

During the month of November 2023, the price of gold futures surged by 2.2% and ended the month at \$2,038.10. Despite the Federal Reserve's tightening bias, it's only a matter of time before the central bank is forced to cut interest rates, and it's this expected shift that has pushed gold prices solidly above \$2,000 an ounce. Going forward, gold is seeing renewed buying momentum as markets continue to price in a potential rate cut as early as March. The precious metal's rally comes even as the central bank maintains its tightening stance. Friday, Federal Reserve chair Jerome Powell said that he is still not confident monetary policy is sufficiently restrictive enough to bring down inflation to 2%.



Gold



DISCLAIMER

This report has been prepared by Abbasi & Company (Private) Limited and is provided for information purposes only. Under no circumstances, this is to be used or considered as an offer to sell or solicitation of any offer to buy. While reasonable care has been taken to ensure that the information contained therein is not untrue or misleading at the time of publication, we make no representation as to its accuracy or completeness and it should not be relied upon as such. From time to time, Abbasi & Company (Private) Limited and or any of its officers or directors may, as permitted by applicable laws, have a position, or otherwise be interested in any transaction, in any securities directly or indirectly subject of this report. This report is provided only for the information of the investments in capital markets are subject to market risk and Abbasi & Company (Private) Limited accepts no responsibility whatsoever for any direct or indirect consequential loss arising from any use of this report or its contents. In particular, the report takes no account of the investment objectives, financial situation, and needs of investors, who should seek further professional advice or rely upon their own judgment and acumen before making any investment-. The views expressed in this report are those of Abbasi & Company (Private) Limited as a firm may have busines relationships, including investment--banking relationships, with the companies referred to in this report. Abbasi & Company (Private) Limited or any officers, directors, associates or close relatives are not currently serving or have served in the past three years as a director or officer of the subject company. Abbasi & Company (Private) Limited or any officers, directors, associates or close relatives are not currently serving or have served in the past three years as a director or officer of the subject company. Abbasi & Company (Private) Limited are any officers, directors, associates or close relatives have not received compensation for or the subject company or

VALIDITY OF THE PUBLICATION OR REPORT

The information may be subject to change without notice, its accuracy is not guaranteed, it may be incomplete or condensed and it may not contain all material information concerning the company, jurisdiction or financial instruments referred to in this report. The valuations, opinions, estimates, forecasts, ratings or risk assessments herein constitutes a judgment as of the date of this report and were based upon several estimates and assumptions and are inherently subject to significant uncertainties and contingencies. It can be expected that one or more of the estimates on which the valuations, opinions, estimates, forecasts, ratings or risk assessments were based will not materialize or will vary significantly from actual results. Therefore, the inclusion of the valuations, opinions, estimates, forecasts, ratings or risk assessments described herein is not to be relied upon as a representation and/or warranty by Abbasi & Company (Private) Limited and/or its other associated and affiliated companies, that:

- I. Such valuations, opinions, estimates, forecasts, ratings or risk assessments or their underlying assumptions will be achieved, and
- II. There is any assurance that future results or events will be consistent with any such valuations, opinions, estimates, forecasts, ratings or risk assessments stated therein

DEFINITION OF TERMS

ТР	Target Price	DDM	Dividend Discount Model	FCF	Free Cash Flows
FCFE	Free Cash Flows to Equity	FCFF	Free Cash Flows to Firm	DCF	Discounted Cash Flows
PE	Price to Earnings Ratio	PB	Price to Book Ratio	BVPS	Book Value Per Share
EPS	Earnings Per Share	DPS	Dividend Per Share	ROE	Return of Equity
ROA	Return on Assets	SOTP	Sum of the Parts	JPB	Justified Price to Book

Ratings are updated to account for any development impacting the economy/sector/company, changes in analysts' assumptions or a combination of these factors.

VALUATION METHODOLOGY

To arrive at our Target Price, Abbasi & Company (Private) Limited uses different valuation methods which include:

- I. Discounted Cash Flow Model
- II. Dividend Discount Model
- III. Relative Valuation Model
- IV. Sum of Parts Valuation

PREPARED BY

Muhammad Fawad Naveed Phone: (+92) 42 38302028 Ext: 117 Email: fawad@abbasiandcompany.com

RESEARCH DEPARTMENT

6 - Shadman, Lahore Phone: (+92) 42 38302028; Ext: 116, 117 Email: research@abbasiandcompany.com web: www.abbasiandcompany.com

HEAD OFFICE

6 - Shadman, Lahore Phone: (+92) 42 38302028 Email: support@abbasiandcompany.com web: www.abbasiandcompany.com